Inspiration for the use of Western Red Cedar

# THE CEDAR BOOK

3rd edition



## THE CEDAR BOOK

#### Inspiration for the use of Western Red Cedar

5	Anglesey Abbey Visitor Center
12	Canada House Installation
16	Coffou Cottage
21	Crystal Court
26	International Center, Deakin University
30	EMPAC - Experimental Media and Performing Arts Center
35	Hudson-Panos House
39	Entry Building, Marin Country Day School
43	Orange Memorial Park Recreation Center
48	Queens Botanical Garden Visitor & Administration Center
53	Richmond Gate Residences
59	Whistler Public Library

#### THE CEDAR BOOK

Editor: Jim Taggart, Architext Communications Design: Marie Nicole Manseau, Janam Publications Inc.

#### JANAM

© 2009 Janam Publications Inc. With the contribution of Hunter Consulting International Inc. All Rights Reserved. Published October 2009

Library and Archives Canada Cataloguing in Publication

Taggart, Jim, 1956

The cedar book 2009: inspiration for the use of western red cedar / Jim Taggart.

ISBN 978 0 9739122 5 8

1. Building, Wooden.

2. Western redcedar.

I. Title.

NA4110.T35 2008

694

C2008 905 147 5

Cover: Orange Memorial Park Recreation Center, photo: Sharon Risedorph Photography

#### PRODUCED WITH THE GENEROUS SUPPORT OF





CO SPONSORED BY:



WESTERN RED CEDAR LUMBER ASSOCIATION (WRCLA) | WWW.REALCEDAR.ORG



WESTERN RED CEDAR EXPORT ASSOCIATION (WRCEA) | WWW.WRCEA.ORG

Printed in Hong Kong

Western Red Cedar is one of nature's truly remarkable materials. Not only does it have distinctive beauty, natural durability and centuries of proven performance, it is the ultimate sustainable building product. It produces fewer greenhouse gases, generates less water and air pollution, requires less energy to produce than alternatives and comes from a renewable and sustainable resource. Today more than ever before, we must find ways to reduce the pressure on our planet's environment and finite resources. By choosing products with a light carbon footprint and by reducing waste, we can have a real impact on climate change now, and into the future.

Centuries ago, native peoples of the Pacific Northwest recognized the value of using sustainable materials. Western Red Cedar's natural durability, performance characteristics and versatility made it the preferred choice for building ocean-going canoes, post-and-beam houses and lodges. Today, discerning architects and builders around the world enhance their projects with this beautiful and sustainable material. Nature still knows best for, despite all efforts at imitation, no man-made product can match the beauty, performance and longevity of Western Red Cedar.

The 3rd edition of the Cedar Book profiles stunning and award winning architecture from around the world; ranging in scale from the unique Canada House Installation to the remarkable Queens Botanical Garden Visitor and Administration Center, each project illustrates a wonderful integration of the beauty and performance of Western Red Cedar with sustainable architecture.

We hope this book will inspire you to consider Western Red Cedar for your next project. If you already have and are interested in submitting your project for consideration for the next edition of the book, we invite you to send your project details including photo, description and a profile of your firm to the Western Red Cedar Export Association via email to info@wrcea.org.

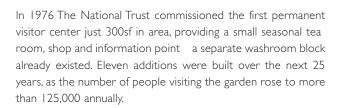
Thank you for your interest in Western Red Cedar.



# ANGLESEY ABBEY VISITOR CENTER

SUFFOLK, ENGLAND

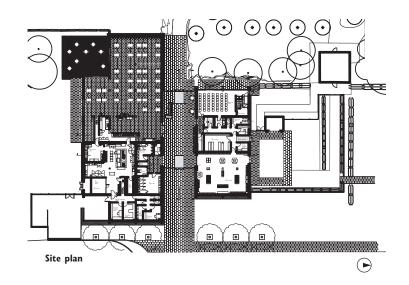
Anglesey Abbey House and Gardens were bequeathed to the National Trust in 1966 by the Fairhaven family. The estate comprises some 100 acres (40hectares) of garden and parkland, and a house whose origins can be traced back to 12th century monastic buildings that were established on the same site.



The new building is a 4,300sf (400m²) phased replacement of the old facility, that rationalizes and enhances the existing pro gram, and mediates the transition between the activity of the parking lot and the tranquility of the garden. The structure takes its lead from the original pavilion, conceived within a series of interconnecting pitched steel frames that offer vistas out towards the garden. Between these aisles, the building is linked, by a shallow vaulted reception area that signals both the entrance to the building and the exit to the garden. The aisles, running east to west provide public spaces directly off the lobby.

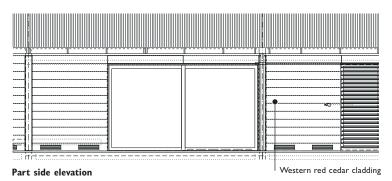
The first phase, facing south and west and visually connected to the garden, comprises a 180 seat restaurant served by a commercial kitchen, public washrooms and subsidiary spaces. Across

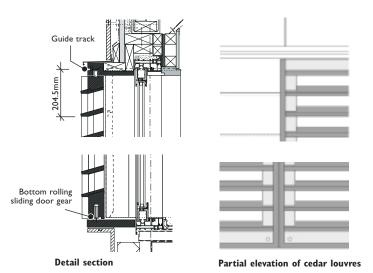


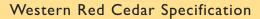


A COMBINATION OF WESTERN RED CEDAR PROFILES AND DETAILS CREATE A WARM AND VARIED VISUAL TEXTURE. THE BUILDING PROGRAM IS ORGANIZED BENEATH A SERIES OF VAULTED ROOFS. OVERHANGS AT THE GABLE ENDS FRAME VIEWS TO THE GARDENS.









Siding - Grade: (British Standard) Class I K 1186 heartwood with limited knots Size: finished 1x9in (19 x 225mm) Profile: custom milled shiplap Fixing: exposed stainless steel screws Finish: natural

**Slats** - Grade: (British Standard) Class 1 K 1186 heartwood with limited knots Size: 1x1-3/4in (25x47mm)

Profile: custom milled rectangular section Fixing: exposed stainless steel screws

Finish: natural





East elevation



North elevation

the lobby in Phase 2 are a multi purpose education room and shop together with "back of house" office spaces.

The structural grid is expressed on the exterior of the building by the introduction of vertical elements in the Western Red Cedar cladding. To reduce the apparent scale of the building, both the east and west elevations step back in plan. Delicate cantilevered aluminum verges and Western Red Cedar brise soliels in the upper sections further soften the gable edges.

A simple palette of modern materials, predominantly mill fin ished aluminum and untreated Western Red Cedar, will weath er with nature, over time, settling into hues of soft silvery greys.



THE STRUCTURAL GRID. SUBSEQUENT SUBDIVISIONS OF ALL THE CEDAR ELEMENTS DERIVE FROM A MODULE ASSOCIATED WITH THE MAIN CLADDING BOARD WIDTH.

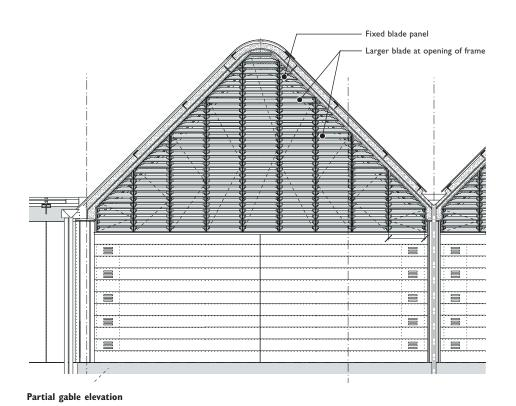


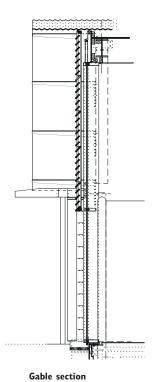






WESTERN RED CEDAR LOUVERS SHADE THE GLAZING IN THE GABLE ENDS OF THE BUILDING AND FILTER DAYLIGHT INTO THE INTERIOR SPACES.





CLIENT/PROJECT MANAGER The National trust

ARCHITECT Cowper Griffith Architects

STRUCTURAL ENGINEER Scott Wilson


MECHANICAL/ELECTRICAL Max Fordham LLP

COST CONSULTANT Davis Langdon LLP

GENERAL CONTRACTOR Haymills (Contractors) Limited

CARPENTRY/JOINERY Coulson & Son Ltd

PHOTOGRAPHY Cowper Griffith Architects and Peter Cook

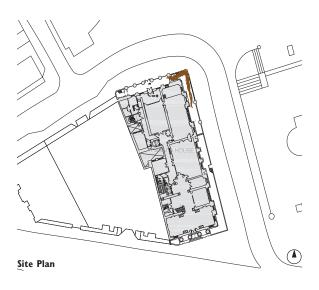


## CANADA HOUSE INSTALLATION

LONDON, ENGLAND

As part of Canada's participation in the "Embassies Project" for the 2008 London Festival of Architecture, Canada House was transformed with an undulating wooden wall wrapped around the corner of the historic embassy building.





Inspired by the stable, self supporting structure of a bird's nest, this temporary installation consisted of stacked blocks of Western Red Cedar connected by tension cables. Designed using 3 D modeling software, the wall measured 200ft (60m) in length, and rose to a height of 27ft (8.2m). The site at Trafalgar Square afforded a very narrow construction zone between the walls of the heritage structure (which could not be touched), and its perimeter wrought iron railing.

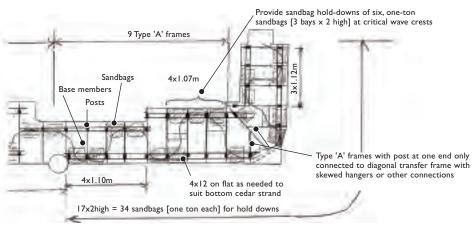
The heart of the wall is simplicity itself: blocks of Western Red Cedar, shaped to fit snugly one next to the other at a range of angles. The Western Red Cedar blocks were milled, edge shaped and pre drilled in British Columbia, Canada. Cables were pre tensioned to make each course of blocks more rigid, then each element was carefully stacked, one on top of the other and pinned together vertically to ensure stability.





THE UNDULATING PROFILE
OF THE WALL IS MADE UP
OF SMALL SECTIONS OF
WESTERN RED CEDAR
HELD TOGETHER HORIZONTALLY BY TENSION
CABLES, AND VERTICALLY
BY THREADED STEEL RODS





Partial sketch plan

200FT (60M) LONG AND 27FT (8.2M) HIGH, THE TEMPORARY INSTALLATION OCCUPIED THE NARROW ZONE BETWEEN THE HERITAGE STRUCTURE AND THE IRON RAILING THAT DEMARCATES THE EDGE OF THE SITE.

## Western Red Cedar Specification

Grade: NLGA Select Knotty (Max 10% Quality Knotty)
Profile: various custom profiles
Size: finished 2×10" (38 x 240mm) in lengths of 10, 14 and 20in) 254, 356 and 508mm)
Fixing: horizontal tension cables and vertical threaded rods
Finish: natural







Elevations

Western Red Cedar was selected for its light weight, durability and unique design flexibility, with the many wood blocks easily machined to the right size and fit.

The installation clearly and cleverly demonstrated the versatility of Western Red Cedar, and its suitability for non traditional applications.







ARCHITECT Bing Thom Architects

STRUCTURAL ENGINEER Fast + Epp Structural Engineers

DESIGN/BUILD FABRICATOR StructureCraft Builders Inc

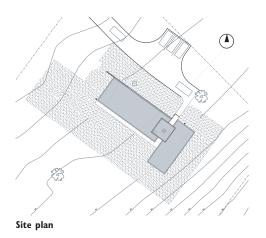
PHOTOGRAPHY Morely von Sternberg: StructureCraft Builders Inc

## COFFOU COTTAGE

INDIANA USA

For decades the woods and fields of Southwestern Michigan and Northwestern Indiana, with their close proximity to Lake Michigan and short travel distance from the city, have offered Chicago residents weekend reprieves from the pressures of urban life. The owners of this cottage sought a sense of privacy, and preferred the experience of intimate pastoral views to the longer and broader vistas of the lake.









They were fortunate to find a piece of land that fit their aspirations, and sought to design a home on it that would meet their modern concept for living.

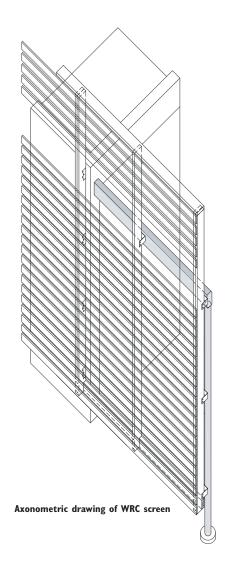
The 2,800sf cottage has a simple form and structure, enhanced by a horizontal wood rain screen of Western Red Cedar to privatize the entry sequence on the North, and a wall of operable glass on the South. The kitchen, dining, living area, and porch are conceived as a single room, strengthening the views to the meadow and woods to the South. The open plan also maximizes daylight penetration and passive solar gain in the winter months.

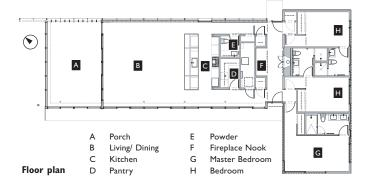
Radiant heat in the ground concrete floors runs throughout the three bedroom cottage. The arrangement of rooms and glass exterior walls allows for panoramic views of the surrounding

THE COTTAGE IS CAREFULLY PLANNED TO COMBINE PRIVACY WITH OPENNESS TO VIEWS OVER THE PASTORAL LANDSCAPE. THE WARMTH OF WESTERN RED CEDAR IS CARRIED THROUGH INTO THE INTERIOR OF THE BUILDING.









#### Western Red Cedar Specification

#### **Exterior and Interior Horizontal Siding**

Grade: NLGA A & Better Clear (mix grain)
Size: finished 1x6in (19x140mm)
Profile: tongue and gracus

Fixing: stainless steel fasteners

Finish: semi-transparent natural tone stain

#### **Exterior Horizontal Screen and Trim Boards**

Grade: NLGA A & Better Clear (mix grain)

Size: finished 1x4 (19x89mm)

Finish: semi-transparent natural tone stail

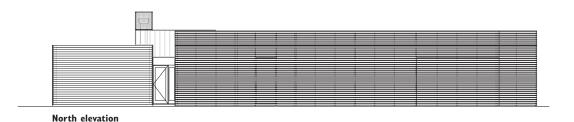
#### **Exterior Vertical Siding and Custom boards**

Grade: NLGA A & Better Clear (mix grain)

Size: custom sizes from finished 1x (19mm) material

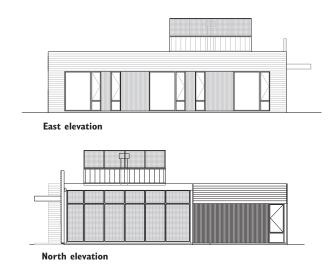
Fixing: stainless steel fasteners

Finish: semi-transparent natural tone stail



environment, while providing the most energy efficient operation. A fireplace is positioned in the front hallway that divides the bedrooms from the living area, and a custom sofa bench set into the wall across from it creates a traditional fireplace inglenook.

Western Red Cedar was used to establish a material warmth and visual interest on the exterior, using a board and batten like pattern for an open screen, to contrast with the solid appear ance of the tongue and groove siding used on the house itself. The warmth of material and visual identity is continued in to the interior where the same Western Red Cedar siding is used on interior walls and cabinets, and where the wood screen can be seen from the screened porch and kitchen window.





A HORIZONTAL SCREEN OF WESTERN RED CEDAR MAINTAINS THE PRIVACY O THE ENTRY SEQUENCE. OPEN PLAN AND SIMPLE DETAILING ENHANCE THE SENSE OF SPACE.



CLIENT Jim and Sara Coffou

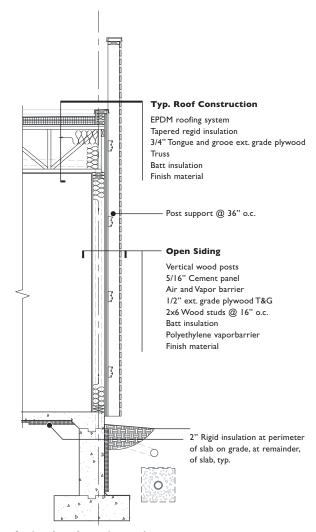
ARCHITECT Brininstool + Lynch Ltd

STRUCTURAL ENGINEER C.E. Anderson & Associates

GENERAL CONTRACTOR Mulcahy Builders

PHOTOGRAPHY Christopher Barrett, Hedrich Blessing






Section through exterior wood screen

ALL THE INTERIOR SPACES HAVE VIEWS TO THE TRANQUIL NATURAL SURROUNDINGS. THE WESTERN RED CEDAR SCREEN MEDIATES BETWEEN BUILDING AND LANDSCAPE.

### CRYSTAL COURT

AMSTERDAM, NETHERLANDS

Crystal Court is a medium density, medium rise residential development comprising 36 apartment and detached housing units built over a common underground parking garage. The compact urban site is located between Amsterdam's largest park, the Amsterdamse Bos, and Flevo Park.

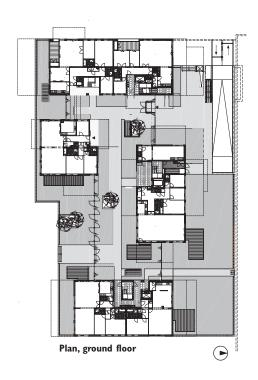


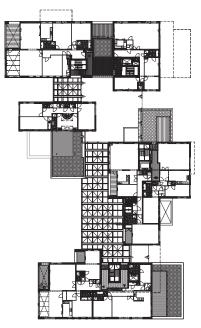
Concept sketch

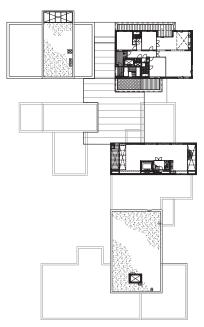
In order to provide as much open space as possible, the residential units have been stacked geometrically, so that a continuous open space is created at ground level on the roof of the parking garage. This area contains landscape and water features that connect it visually to the adjacent parks as well as providing a unique amenity for residents.

A portion of the space between the apartment structures is glazed, creating a communal winter garden that functions as a point of transition between inside and outside. The main entrance lobby is situated here along with other communal









Plan, second floor

Plan, third floor

#### Western Red Cedar Specification

Grade: B (NEN 5471, Netherlands Standards Institute)

Size: finished 1x6in (19x140mm)

Profile: rectangular

Fixing: stainless steel nails

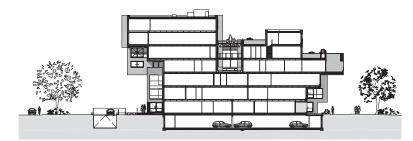
Finish: fire retardant pressure treated, white stain

THE 36 RESIDENTIAL UNITS ARE STACKED GEOMETRICALLY TO MAXIMIZE OPEN SPACE AT GROUND LEVEL. WATER FEATURES, PLANTING AND THE VERTICAL WESTERN RED CEDAR CLADDING CONNECT THE COMPLEX VISUALLY TO THE ADJACENT PARKS. THE 3-DIMENSIONAL GEOMETRY OF THE COMPLEX ENABLES ALL UNITS TO ENJOY PRIVACY, AND YET RECEIVE AMPLE DAYLIGHT. THE TWO BUILDINGS THAT COMPRISE THE COMPLEX ARE CONNECTED BY A CENTRAL GLAZED ATRIUM.



facilities, including a Laundromat and workspaces for the care taker. A central garden with reflecting pools creates a central focus for this space.

The three dimensional geometry of the complex enables all 36 dwellings to enjoy privacy, yet benefit from optimal daylight pen etration and views. Most units have balconies facing both the exterior and the winter garden. One of the most important char acteristics of this design is the way in which the 'unbuilt' space is entwined with a building, creating a sense of openness rare in a project of this density. This intricate puzzle like design results in a complex interplay between the stacked sculptures, the open space between the buildings and their green surroundings.



Section





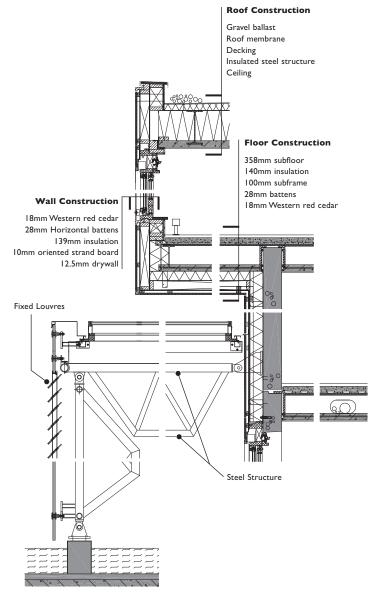
CLIENT Hillen & Roosen Projectontwikkeling bv

ARCHITECT Tangram Architekten

STRUCTURAL ENGINEER Van Rossum Raadgevende Ingenieurs

GENERAL CONTRACTOR Hillen & Roosen Projectontwikkeling bv

PHOTOGRAPHY John Lewis Marshall




**Partial section** 



Structural considerations required that the finish applied to the facade be light in weight; Western Red Cedar was chosen as a complement to the park like setting of the project. The wood is whitewashed to blend in with the neighbouring light coloured brick apartment buildings and to ensure a uniform finish between interior and exterior applications at the winter garden. The wood was also treated to comply with fire regulations.

THE LANDSCAPED ATRIUM GIVES ACCESS TO BOTH BUILDINGS AND TO COMMON FACILITIES AS WELL AS PROVIDING A VARIETY OF OPPORTUNITIES FOR INFORMAL MEETINGS BETWEEN RESIDENTS. THE GLASS SKYLIGHT FOLLOWS THE COMPLEX GEOMETRY OF THE RESIDENTIAL UNITS





West elevation, cedar shown in dark



Longitudinal section



## INTERNATIONAL CENTER, DEAKIN UNIVERSITY

VICTORIA, AUSTRALIA

This project represents the first phase in the development of the western campus of Deakin University in Victoria, Australia. The project includes approximately 190,000sf (17,500m²) of teaching facilities, cafes, foyers, reception areas, shared communal atrium lounges and light courts.



The design incorporates internal light courts to maximize daylight to the interiors. The east west orientation and the use of sun shading will ensure minimum heat loading in summer and maximum in winter. The buildings are naturally ventilated with air that is tempered by passing it through the concrete floor structure.

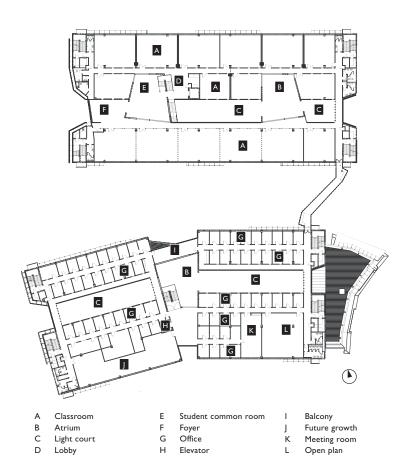
Fixed Panelised Western Red Cedar louvres screen and shelter the curved east and west facades giving the building an iconic yet non institutional appearance. These panels also create a double skin facade system that screens the buildings from additional heat load. The gap between the timber screens and inner glazed skin behind the louvres is used for passive venting reducing the thermal load on the building without additional running costs.

Western Red Cedar was also chosen for the ease and econo my with which it could be fabricated into modular panels off site, with the attendant benefits of time saving, quality assurance and simplicity of site installation.





WESTERN RED CEDAR SCREENS CONTRIBUTE TO THE ICONIC ARCHITECTURE OF THE NEW INTERNATIONAL CENTER. THE CEDAR ELEMENTS WERE PRECUT, PREDRILLED AND FABRICATED INTO PANELS PRIOR TO INSTALLATION.



ON THE EAST AND WEST ELEVATIONS THE WESTERN RED CEDAR SCREENS ARE HELD OFF THE GLAZED FACADES, PROTECTING THEM FROM SOLAR RADIATION AND CREATING A VENTILATION SPACE BETWEEN SCREEN AND BUILDING.

#### Western Red Cedar Specification

Grade: D clear

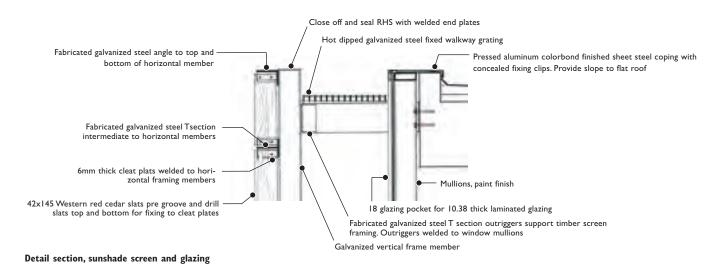
Profile: rectangular boards with pre-drilled holes top

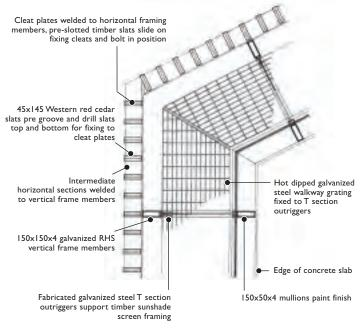
Size: surfaced 2x6in (42 x 145mm)

Fixing: attached to steel sub frames using countersunk stainless steel screws

Finish: natura

Plan, third floor





Detail plan, sunshade screen, external walkway and windows



CLIENT Deakin University Property Services Division

ARCHITECT / INTERIOR DESIGNER H20 architects

STRUCTURAL ENGINEER Deakin University Project design &
Construction Management (PDCM)

MECHANICAL/ELECTRICAL ENGINEERS Waterman AHW

Consulting Engineers (Vic)

COST CONSULTANT Wilde & Woollard

CONSTRUCTION MANAGER Deakin University Project Design &
Construction Management (PDCM) and Wycombe Constructions

PHOTOGRAPHER Trevor Mein



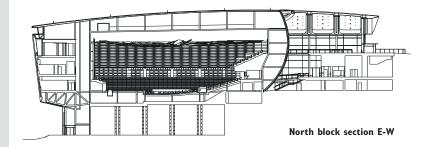
#### Western Red Cedar Specification


Grade: NLGA A & Better Clear (vertical grain)

Profile: custom rounded edge, reinforced tongue and groove Size: face 6in (152mm); tongue 5/16" (8mm); thickness 16mm)

Fixing: blind fastening in groove using stainless steel staples

into continuous battens Finish: synthetic clear lacquer





# EMPAC - EXPERIMENTAL MEDIA AND PERFORMING ARTS CENTER

TROY, NEW YORK, USA

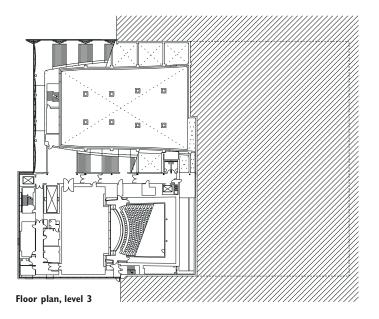


Located at Rensselaer Polytechnic Institute in Troy, NY, EMPAC opened in October 2008. The building is a laboratory for both performing arts and science and provides state-of-the-art immersive environments for the senses of seeing and hearing including a concert hall, a theater, three performance studios and record-

The concert hall is the centerpiece of the building and is contained inside an enormous double curved wooden "hull", clad entirely in Western Red Cedar. The material for the 15,000 linear feet (4,570m) of tongue and groove planks was sourced from sustainably managed forests in British Columbia.

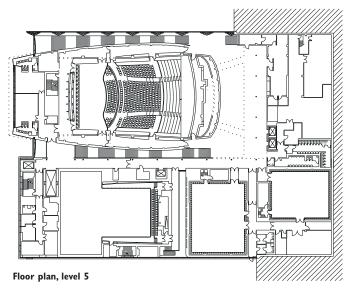
The material was shipped to Pennsylvania, where it was resawn to the proper thickness and air dried over a 9 month period. It was then molded to the correct profile to permit the tongue and groove to be engaged over a curved surface, and to permit extra movement as the 65ft (20m) high wall had 120 pieces stacked diagonally, and the need to accommodate up to 8in (200mm) of thermal and moisture movement. To further accommodate stresses in the wall, the joint design incorporates a crush bead.

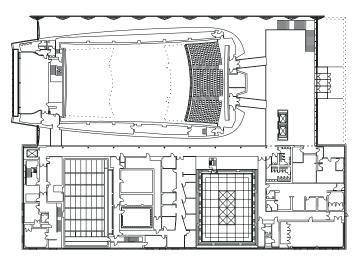
THE CENTERPIECE OF THE BUILDING IS A CONCERT HALL ENCLOSED BY A SCULPTURAL DOUBLE-CURVED HULL CLAD ENTIRELY IN TONGUE AND GROOVE WESTERN RED CEDAR BOARDS.











Floor plan, level 7



THE SCULPTURAL FORM
OF THE CONCERT HALL IS
VISIBLE WITHIN THE GLAZED
RECTANGULAR SHELL OF
THE BUILDING. THE
WESTERN RED CEDAR WAS
SOURCED FROM SUSTAINABLY MANAGED FORESTS
IN BRITISH COLUMBIA.

Western Red Cedar was selected for its superior technical per formance characteristics in addition to its beautiful aesthetic qualities. The wood hull for EMPAC was subjected to a strin gent series of flame spread tests and the Western Red Cedar was judged to inherently conform to the Class B rating required.

The design team collaborated extensively on the project's details and construction methodology with the millwork contractor, who at the outset of the project constructed a full scale mock up of a section of the hull to allow the team to develop the architectur all details and most appropriate mechanical fastening techniques.



WESTERN RED CEDAR BOARDS WERE PRE-FORMED TO BETTER FIT THE DOUBLE CURVED SURFACE. THE SPECIALLY DESIGNED JOINTS HAVE A CUSTOM PROFILE AND A CRUSH BEAD TO MAINTAIN THE INTEGRITY OF THE SURFACE WHILE ACCOMMODATING THE ANTICIPATED THERMAL AND MOISTURE MOVEMENT.

DESIGN ARCHITECT Grimshaw

ARCHITECT OF RECORD Davis Brody Bond Aedas

STRUCTURAL ENGINEER Buro Happold

CONSTRUCTION MANAGER Tishman Construction

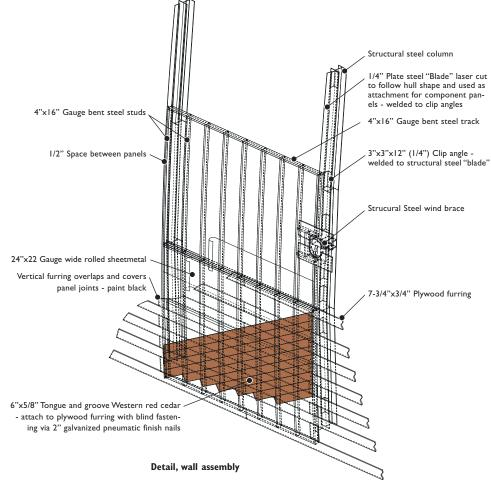
ACOUSTICIAN Kirkegaard Associates

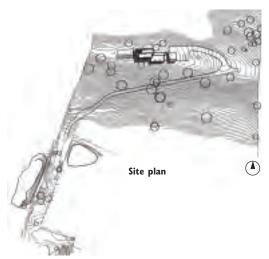
THEATRE CONSULTANT Fisher Dachs Associates

WESTERN RED CEDAR SUBCONTRACTOR Architectural Woodwork Industries

WESTERN RED CEDAR FINISHING S & S Molding Company








WINNER - 2008 WESTERN RED CEDAR ARCHITECTURAL DESIGN AWARDS (CITATION AWARD)

## **HUDSON-PANOS HOUSE**

HEALDSBURG, CALIFORNIA USA

This 2,900sf (270m²) vacation home provides the San Francisco-based clients with a restful family getaway in the heart of wine country.



#### Western Red Cedar Specification

#### Interior and exterior

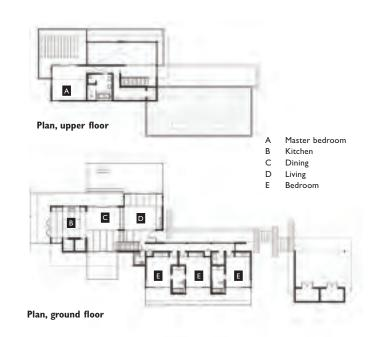
Grade: premium grade, clear Western Red Cedar Profile: tongue and groove square edge (interior) and V-groove (exterior)
Size: finished 1x4in (19x89mm)
Fastening method: blind nailing
Finish: 2 coats translucent high solids alkyd finish, natural light colour (exterior), resistant UV (interior)

THE HOUSE IS SITUATED ON A LONG, SLENDER KNOLL BORDERED BY DOUGLAS FIR, MADRONE AND MATURE OAK TREES, WITH VIEWS OVER THE DRY CREEK VALLEY TO THE NORTH

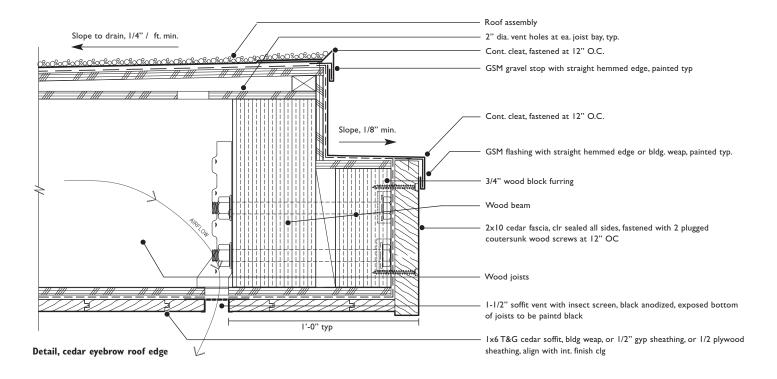
EXPOSED GLULAM BEAMS AND OTHER WOOD ELEMENTS PROVIDED A WARM AND TEXTURED COUNTERPOINT TO THE CLEAN LINES AND LIGHT COLOURS OF THE OTHER INTERIOR FINISHES.

EXTERIOR SOFFITS ARE FINISHED IN WESTERN RED CEDAR EXTENDING THE PAIFTTE OUT INTO THE LANDSCAPE.










The house is set on a long, slender knoll on the nine acre (3.6 hectare) hillside property. The knoll, running east west, is bor dered by Douglas fir, Madrone and mature Oak trees on the east, south and west sides, and features unobstructed views of the Dry Creek Valley to the north.

The home consists of two parallel wings that are slightly offset to create a linear courtyard. The east wing contains the chil dren's and guest bedrooms while the west wing contains public spaces on the lower level and the master bedroom suite on the upper level. A large, two storey volume with clerestory glazing creates an exciting vertical counterpoint to the mostly horizon tal design, and bathes the interior with natural light.





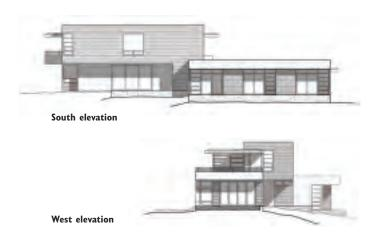
East elevation




North elevation

The exterior palette comprises a mix of durable, complementa ry materials, including gray integral coloured stucco, silver paint ed aluminum clad windows, and clear finished 1x4 Western Red Cedar boards. The Cedar both enhances the warmth of the design and reflects the home's environment.

As the home's feature element, Western Red Cedar is further applied to the soffits, ceilings, overhangs and trellises. When combined with the exposed glulam beams, these natural wood elements help to extend the views outward and blur the boundary between interior and exterior spaces.



THE HOUSE IS DIVIDED INTO TWO PARALLEL WINGS, SLIGHTLY OFFSET FROM ONE ANOTHER TO CREATE A LINEAR COURTYARD,



CLIENT Leigh Hudson and Chris Panos

ARCHITECT Swatt Architects

STRUCTURAL ENGINEER Yu Strandberg Engineering
GENERAL CONTRACTOR Kasten Builders

WRC SUPPLIER Golden State Lumber
PHOTOGRAPHY Russell Abraham Photography

WINNER - 2008 WESTERN RED CEDAR ARCHITECTURAL DESIGN AWARDS (CITATION AWARD)

## ENTRY BUILDING, MARIN COUNTRY DAY SCHOOL

CORTE MADERA, CALIFORNIA, USA

Though it has a modest footprint of only 9ft x 36ft (2.7m x I I m), the school's aspirations for its new entry building were anything but small.

The building had only two basic programmatic needs: a shelter for children waiting for their parents and storage for athletic equip ment; however the understanding was that it had a broader pur pose that made it an essential component of the master plan.

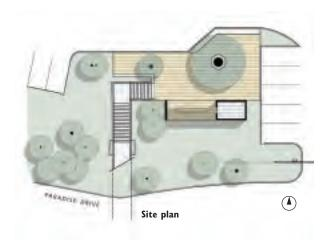
It was intended to serve both physically and symbolically as the point of arrival for the school located across the road from the parking lot and drop off. The building's simplicity lends it an iconic yet understated street presence, referencing with respect the large campus of wood buildings on the other side.

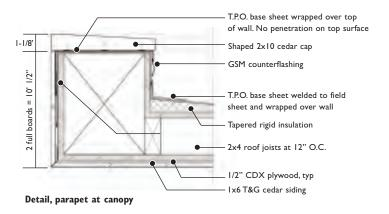
Wood framing and siding seemed to be the natural choice for this building. The 1x6 horizontal siding boards with custom milled v grooves were left over from another project recently completed by the architects.

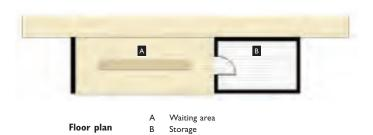
The boards were finished with a semi transparent stain that allowed the natural colour variation to enliven the monolithic surfaces. Face nailing was avoided as it would have imposed an unwanted order on the facade. Instead, the siding is blind nailed

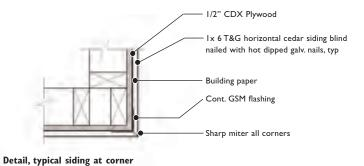
TO MAINTAIN THE CLEAN LINES OF THE PRISMATIC FORM, THE WESTERN RED CEDAR CLADDING HAS BEEN DETAILED TO COVER THE USUAL METAL PARAPET FLASHING. THE ONLY VISIBLE FASTENERS ARE EXPOSED ALLEN HEAD SCREWS AT THE MITRED CORNERS





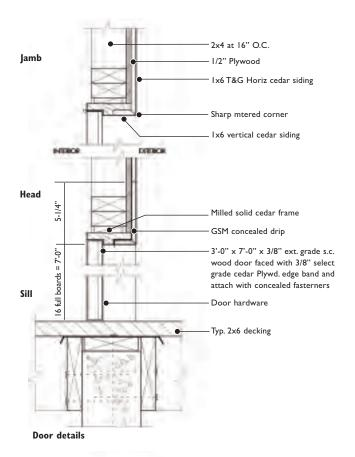


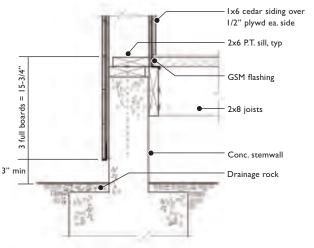






CONCEIVED AS A MONOLITHIC RECTANGULAR VOLUME INTO WHICH OPENINGS HAVE BEEN INCISED, THE ENTRY BUILDING HAS A STREET PRESENCE THAT BELIES ITS MODEST SCALE. THE CLADDING IS FASTENED WITH CONCEALED NAILS SO AS NOT TO BREAK THE CONTINUITY OF THE EXTERIOR SURFACES.





Sill details



#### Western Red Cedar Specification

Grade: NLGA A & Better Clear
Profile: custom V-groove
Size: surfaced 1x6in (19x140mm)
Fixing: concealed nails, Allen head screws at mitred corner
Finish: semi-transparent stain

THE WESTERN RED CEDAR CLADDING IS LAID WITH STAG-GERED JOINTS AND FINISHED WITH SEMI-TRANSPARENT STAIN THAT PERMITS THE NATURAL VARIATIONS IN COLOUR AND GRAIN TO SHOW THROUGH.

CLIENT Marin Country Day School

ARCHITECT Mark Cavagnero Associates

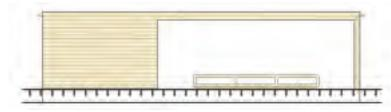
STRUCTURAL ENGINEER Jon Brody Engineers

LANDSCAPE ARCHITECT Michael Painter Associates

GENERAL CONTRACTOR Kelly Pacific

PROJECT/CONSTRUCTION MANAGER ATC Partners

PHOTOGRAPHY Tim Griffith Photography



Elevation

in its entirety with staggered vertical joints laid in the field, fur ther enhancing the natural form of the wood. Allen head screws at the corners only secure the mitre cut boards.


It was imperative to detail the roof verge to conceal the traditional sheet metal coping with a cedar siding board, allowing the building to meet the sky in a more sculptural and poetic manner.

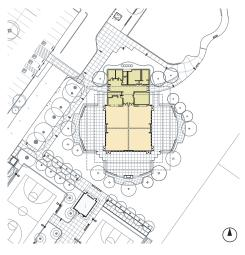


WINNER - 2008 WESTERN RED CEDAR ARCHITECTURAL DESIGN AWARDS (JURY AWARD)

## ORANGE MEMORIAL PARK RECREATION CENTER

SAN FRANCISCO, CALIFORNIA, USA





Site plan

# Orange Memorial Park is the most important public recreation venue for the citizens of South San Francisco.


The new 6,400sf (600m²) recreation building is encircled by soccer, picnic, basketball and other outdoor amenities. The focal program element is an airy, light filled, multipurpose activity room which has three sides of windows and opens onto surrounding patios, creating a seamless connection between indoors and outdoors.

The recreation building is conceived as a pavilion in a park, made up of two simple and distinct rectangular volumes: one large, light and mostly transparent, housing the activity room, with large areas of glass juxtaposed with Western Red and Yellow Cedar; and another mass that is by contrast a smaller, nearly solid box of basalt stone. The horizontality of the building is accentuated by the roof of the larger volume whose

THE NEW PAVILION IS RENDERED IN A PALETTE OF DURABLE NATURAL MATERIALS INCLUDING WESTERN RED CEDAR, YELLOW CEDAR AND BASALT STONE.



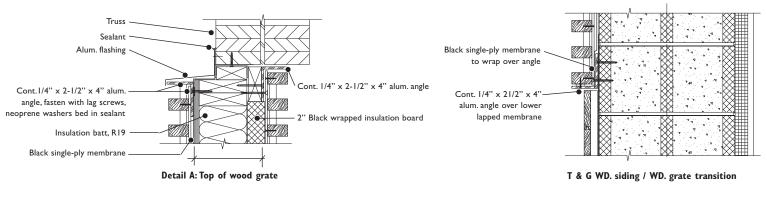


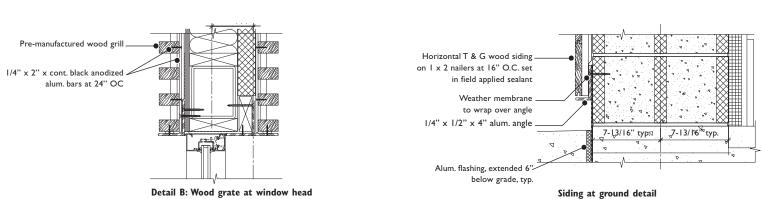


paired glulam trusses cantilever beyond the enclosed footprint to provide covered outdoor patio areas, with the truss top chord and sunshade framing extending yet farther beyond.

The design team wanted the green features of the project to lend strong architectural expression to the building. Most important in this regard are the siting of the project for optimal solar orientation, the deep overhangs and sunshades, and the abundant sun protected fenestration that provided natural day lighting and views.

THE CLEAN LINES AND SIMPLE GEOMETRY OF THE PAVILION MAKE IT A NATURAL FOCAL POINT FOR THE SURROUNDING PARK. THE LARGER OF THE TWO RECTANGULAR VOLUMES IS RENDERED AS A TRANSPARENT GLASS BOX; THE SMALLER AN ALMOST SOLID MASS OF BASALT STONE.







#### Western Red Cedar Specification

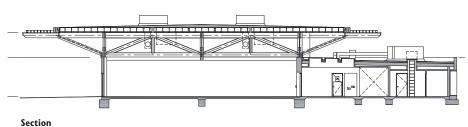
Grade: NLGA A & Better Clear
Profile: rectangular rails, dowels
Size: 1-1/4in x 2-1/4in (32x58mm) rails at 3in (76mm) centers
1/2 in (13mm) dowels at 12in (305mm) centers
Fixing: cross piece backer fastened to structure with No. 8 screws
Finish: clear urethane



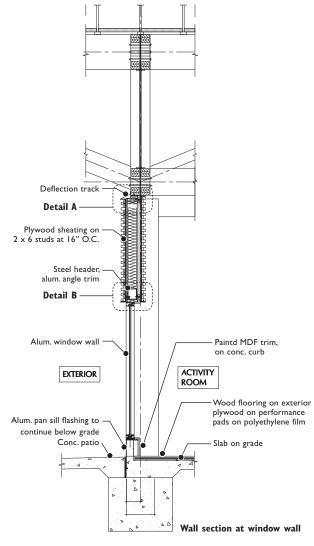
CLIENT City of South San Francisco
ARCHITECT Marcy Wong and Don Logan Architects
STRUCTURAL ENGINEER Umerani Associates
MECHANICAL ENGINEER MDS
ELECTRICAL ENGINEER Int-Elect Engineers
LANDSCAPE ARCHITECT Gates & Associates
GENERAL CONTRACTOR Rodan Builders
PHOTOGRAPHY Billy Hustace Photography; Sharon Risedorph
Photography

The rendering of the simple forms in beautiful and durable natural materials evokes a sense of quality and permanence that was a key design goal. Western Red Cedar grilles provide a rain screen while visually accentuating the sense of lightness, transparency and horizontality of the architecture. Views to and from the new pavilion create a focus for the activities of the park.

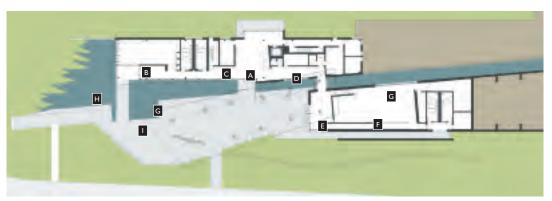








THE ROOF OVERHANGS DEFINE A TRANSITIONAL AREA BETWEEN INSIDE AND OUTSIDE, WHILE THE WESTERN RED CEDAR SUN SCREENS CREATE A VISUAL CONNECTION TO THE LANDSCAPE. THE LIGHT WOOD STRUCTURE HOVERS ABOVE THE SOLID BASE OF BASALT STONE.







- Gallery/ reception
- Board room
- Wedding rental Visitor's center
- Auditorium vestibule
- Auditorium
- G Water channel
- H Cleansing biotope
- Rain-water collection



WINNER - 2008 WESTERN RED CEDAR ARCHITECTURAL DESIGN AWARDS (JURY AWARD)

# QUEENS BOTANICAL GARDEN VISITOR & ADMINISTRATION CENTER

QUEENS, NEW YORK, USA



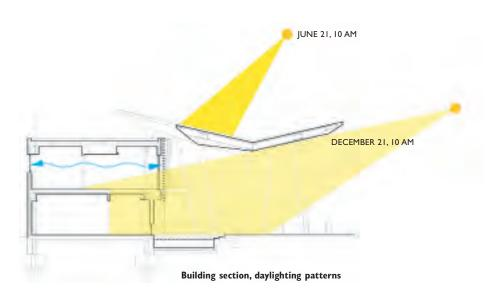



The Queens Botanical Garden is a nexus of botanical and cultural exploration for one of the most ethnically diverse neighbourhoods in the United States, Queens County. The new Visitor & Administration Center is a built extension of the Garden's mission: to demonstrate environmental stewardship while celebrating the cultural connections between people and plants.

From the inception of the project, principles of sustainability led the design process. Water, a natural element significant to all cultures, is re introduced throughout the site, unifying building and landscape.

The Center is composed of three interconnected spaces: a fore court and dramatic roof canopy, a central reception and adminis tration building clad in Western Red Cedar, and an auditorium space tucked into the landscape itself, sheltered by a sloping green roof. Additional sustainable elements include solar panels, a geo

THE CENTER COMPRISES THREE INTERCONNECTED COMPONENTS A FORECOURT SHELTERED BY A DRAMATIC ROOF CANOPY, A CENTRAL ADMINISTRATION AND RECEPTION BLOCK CLAD IN WESTERN RED CEDAR AND AN AUDITORIUM TUCKED INTO THE LANDSCAPE ITSELF.

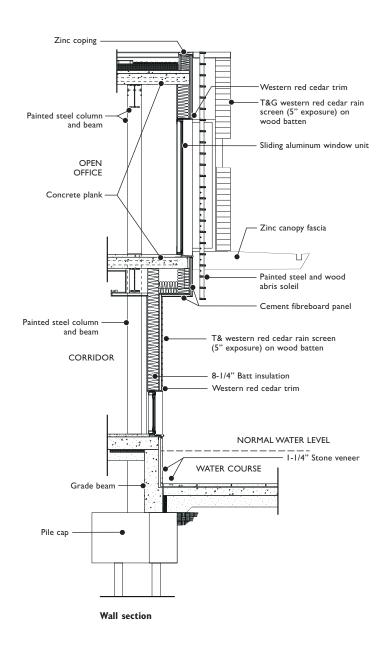




AS AN IMPORTANT SYMBOL IN MANY CULTURES, WATER HAS BEEN CONSCIOUSLY REINTRODUCED TO THE SITE IN A VARIETY OF WAYS.

OTHER IMPORTANT ELEMENTS INCLUDE LIGHT CAREFULLY FILTERED AND CONTROLLED BY SCREENS, AND EARTH-WHICH FORMS THE GREEN ROOF OF THE AUDITORIUM.





CLIENT Queens Botanical Garden

ARCHITECT BKSK Architects LLP

STRUCTURAL/CIVIL ENGINEER Weidlinger Associates

MECHANICAL/ELECTRICAL ENGINEER M-E-P Design

ENVIRONMENTAL BUILDING CONSULTANT Viridian Engineering

Environmental, LLC,

LANDSCAPE ARCHITECTS Atelier Dreiseitl

GENERAL CONTRACTOR Stonewall Contracting Corporation

PHOTOGRAPHER | Jeff Golberg/Esto



#### Western Red Cedar Specification

Grade: NLGA A & Better Clear (vertical grain)
Profile: tongue and groove
Size: finished 1x6in (19m x 140mm)
Fixing: concealed nails to vertical battens
Finish: sanded smooth for clear wood finish

THE USE OF NATURAL MATERIALS SUCH AS WESTERN RED CEDAR, AND THE CHOICE OF FORMS SYMPATHETIC TO THE SURROUNDING LANDSCAPE INTEGRATE THIS SUSTAINABLY DESIGNED BUILDING INTO ITS PARK SETTING



Elevation

thermal system, grey water and storm water management systems. The wood products used in the building are certified, reclaimed, recycled and harvested/manufactured regionally where possible. Domestically sourced, Western Red Cedar was chosen for its performance and aesthetic characteristics. Cedar is durable and stable, and will naturally weather over time, a reflection of the passage of seasons in the surrounding garden landscape.

The project goal was to not only conserve and generate energy, but to utilize the Center itself as a "teaching tool" for visitors. The new building creates energy by harvesting nature and reduces energy use by design. Interactive touch screen displays, tours and workshops allow visitors to experience and monitor the building's solar and geothermal systems in real time. Lighting system sensors automatically adjust to natural light conditions and occupancy levels. Operable windows allow for natural ventilation of all interior spaces. Overall the new Queens Botanical Garden Visitor and Administration Center will realize a. substantial energy cost saving compared to a typical building of its size and type, and will serve as an interactive model for living and building in harmony with the environment.





# RICHMOND GATE RESIDENCES

VICTORIA, BRITISH COLUMBIA, CANADA

The setting for this project is a confluence of streets which wind around adjacent hills in suburban Victoria BC. The site marks the boundary between established single family residential neighbourhoods and the more institutional scale of care homes, offices and strip malls.

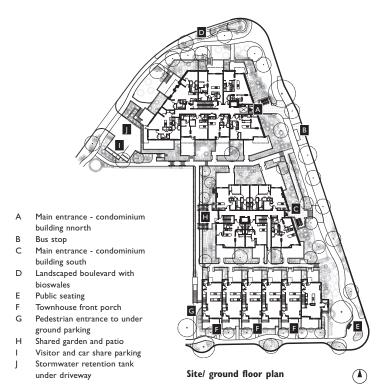
The geometry of the site and the blend of uses created a set ting of varied scale, materials and building orientations, in which the interconnection between the public and private realms was of paramount importance.

The project is divided into three separate buildings: two con dominium buildings of 4 storeys and a row of two storey townhouses. The different scales and careful placement of these buildings on the sloping site facilitates the transition from neighbouring institutional structures on one side, to single family



Location plan





residences on the other. Viewd from the public domain, the building forms follow the triangular shape of the site and so define the street edge. Pedestrian walkways thread between the buildings, creating semi private courtyards and dividing the composition, so reducing the visual impact of the development.

Built on the western slope of Mount Tolmie, a foothill park with a distinctive Garry Oak and Arbutus woodland, the buildings were designed to resonate with the colours and textures of the natural context. The bases of the buildings are clad in local stone, the upper portions in Western Red Cedar siding.

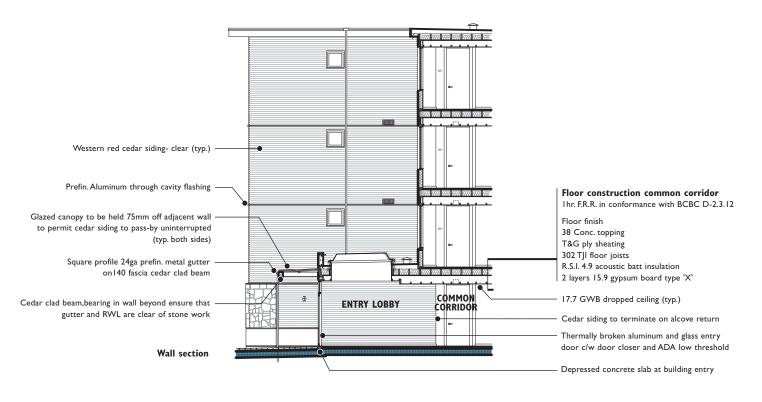
Wood was used for this project for its economy and aesthetic qualities, but also because of its environmental benefits, which include low embodied energy, and a reduced carbon footprint. The exterior wall is detailed as a ventilated rainscreen assembly





GREAT CARE HAS BEEN TAKEN NOT ONLY IN THE DESIGN AND DETAILING OF THE BUILDINGS, BUT ALSO IN THE DESIGN AND DETAILING OF THE SURROUNDING SPACES. PATHS REFLECT EXISTING DESIRE LINES WITHIN THE NEIGHBOURHOOD IN ESSENCE CREATING A PUBLIC RIGHT OF WAY ACROSS THE SITE.

THE DEVELOPMENT COMPRISES APARTMENT AND TOWNHOUSE BUILDINGS OF DIFFERENT HEIGHTS, EFFECTING A TRANSITION OF SCALE BETWEEN INSTITUTIONAL AND RESIDENTIAL NEIGHBOURHOODS. ALL THE STRUCTURES ARE CLAD IN WESTERN RED CEDAR.



#### Western Red Cedar Specification

#### **Siding and Soffits**

Grade: R-List # 2 Clear

Profile: tongue and groove with V joint—installed back side out


Size: surfaced 1x6in (19x140mm)

Fixing: concealed nails

Finish: semi-transparent stain

#### **Miscellaneous**

Townhouse decorative lattices: surfaced 1x2in (19x38) horizontals, surfaced 1x1in (19x19mm) verticals
Trim pieces: surfaced 1x2in (19x38mm)
Window surrounds and sills: surfaced 2x material (38mm)
Glazed canopy joists & fascias: surfaced 2x6in (38x140mm)





CLIENT Richmond Gate Properties Inc.

ARCHITECT D'AMBROSIO architecture + urbanism

STRUCTURAL ENGINEER John Bryson and Partners

MECHANICAL ENGINEER Avalon Mechanical Consultants

ELECTRICAL ENGINEER Triumph Engineering Consulting

BUILDING ENVELOPE Chatwin Engineering

LANDSCAPE ARCHITECT LADR Landscape Architects Inc.,

GENERAL CONTRACTOR Homewood Constructors Ltd

PHOTOGRAPHY photo 4 and 7, D'AMBROSIO architecture - urbanism; photo 1, 2, 3, 5, 6, Jonathan Taggart

detail with the milled reverse side of the boards exposed. This detail produces a flush surface that gives the buildings a more refined and contemporary expression

Named to acknowledge its location at the entrance to an established neighbourhood, the Richmond Gate Residences have provided a mid-density development that is both sympathetic to its natural setting and supportive of the surrounding community.

THE CEDAR CLAD BUILDINGS STAND ON PLINTHS OF LOCAL STONE. THE SAME MATERIAL IS USED ON THE END ELEVATION OF THE TOWNHOUSES, COMPLEMENTING IN COLOUR AND TEXTURE THE PLAIN CEDAR SURFACES, AND CONNECTING VISUALLY TO THE ROCKY OUTCROPS ON NEARBY MOUNT TOLMIE.



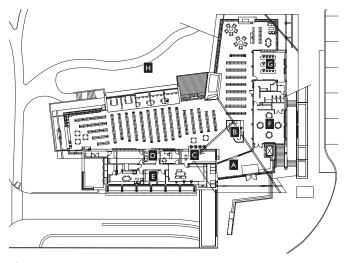
THE LIBRARY SITS ON A SLOPING SITE ADJACENT TO THE LARGEST PARK IN WHISTLER VILLAGE, AND WITH VIEWS TO NEARBY MOUNTAINS. THE USE OF WOOD AND STONE CONNECTS THIS CONTEMPORARY STRUCTURE TO ITS SURROUNDINGS AND TO THE MORE TRADITIONAL ARCHITECTURE OF THE VILLAGE.

### WHISTLER PUBLIC LIBRARY

WHISTLER, BRITISH COLUMBIA, CANADA

The resort municipality of Whistler is nestled in the rugged Coast Mountains north of Vancouver, BC. Its new 15,000sf (1,400m²) library building, completed in 2008, provides state of the art facilities and a new civic presence for what is the municipality's only public library. The project aspires to connect the sense of imagination, contemplation and community found in the world of books with the grand scale of the natural surroundings, while offering a new approach to the design of mountain architecture.





- Entry vestibule
- Circulation desk
- Patron service Staff room
- Floor plan
- Group study Outdoor reading terrace Multipurpose room

The form of the building responds to solar orientation and the conditions of its site, mediating between the urban edge of Whistler's 'village stroll', the adjacent wooded park and the mountains beyond. Rusticated board form concrete and basalt stone cladding were used on key vertical elements like the fire place and elevator core to anchor the building to it's mountain site, while WRC cladding and trim were used to provide a warm counterpoint to these elements and to connect the building to the more traditional architecture of the village.

On the north elevation bevelled siding was used around the study carrels to create a sense of intimacy conducive to contem plation and study, while on the west elevation a larger custom







CLIENT Resort Municipality of Whistler

ARCHITECT Hughes Condon Marler Architects

STRUCTURAL ENGINEER Fast + Epp Structural Engineers

MECHANICAL ENGINEER Stantec Engineering

ELECTRICAL ENGINEER Acumen Engineering

LANDSCAPE ARCHITECT Phillips Farevaag Smallenberg

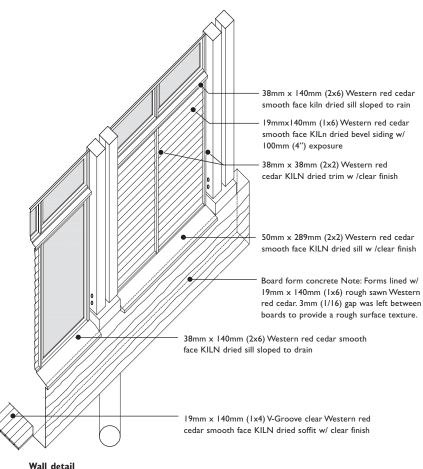
GENERAL CONTRACTOR Whistler Construction Company

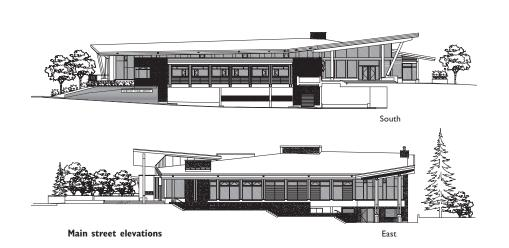
PHOTOGRAPHY Nic Lehoux, Martin Tessler

profile channel siding with reveals was used to provide a scale relating to the glulam beams and columns on the reading ter race. In the parkade and public stair, a v groove cedar soffit was used over circulation areas to create a welcoming feel.

Finally, the natural preservatives found in cedar and the fact that western red cedar is a locally produced material made the deci sion to use cedar easy for this sustainability driven project.


WESTERN RED CEDAR IS USED FOR THE SOFFIT AT THE ENTRANCE TO THE PARKING GARAGE, AND FOR CLADDING OVER MUCH OF THE BUILDING. SOLID HEMLOCK CEILINGS BRING THE WARMTH OF WOOD TO THE INTERIOR, WHICH ALSO BENEFITS FROM AMPLE DAYLIGHT AND VIEWS TO THE ADJACENT PARK.













#### Western Red Cedar Specification

#### Siding:

Grade: NLGA A & Better Clear
Profile and Size: surfaced 1x4in (19 x 89mm) channel siding surfaced 1x6in (19 x 140mm) bevel siding surfaced 3/4x8in (19 x 190mm) channel siding custom profile Fixing:: finishing nails
Finish: low VOC satin finish - natural

#### **Soffits:**

Grade: NLGA A & Better Clear Profile: tongue and groove Size: surfaced 1x4in (19 9mm) Fixing: finishing nails Finish: low VOC satin finish - natural

#### **Fascia Boards**

Grade: NLGA A Select Knotty (max. 10% B)

Profile: rectangular

Size: finished 2x8in (38 x 198mm)

Fixing: exterior machine screws in pre-drilled holes Finish: low VOC satin finish - natural colour









